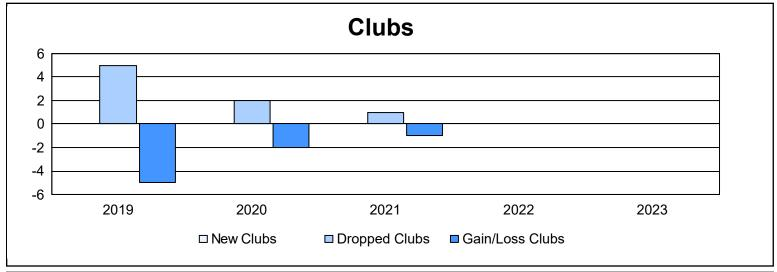
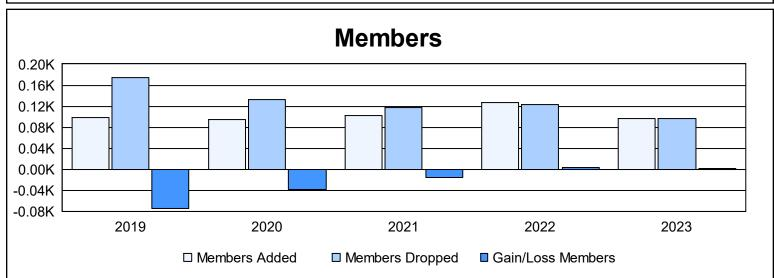
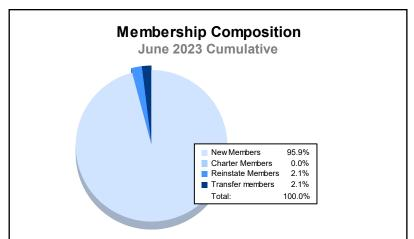
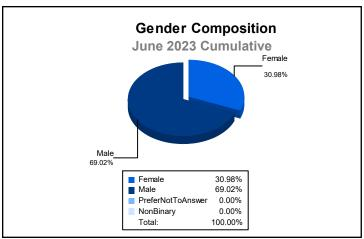
District 2 E1 As of June 2023 Cumulative

Year	New Clubs	Dropped Clubs	Gain/ Loss Clubs	New Members	Charter Members	Reinstate Members	Transfer Members	Total Member Added	Total Members Dropped	Gain/ Loss Members
2018-2019	0	5	-5	93	0	2	4	99	174	-75
2019-2020	0	2	-2	80	0	7	7	94	132	-38
2020-2021	0	1	-1	96	0	4	3	103	118	-15
2021-2022	0	0	0	121	0	2	4	127	123	4
2022-2023	0	0	0	93	0	2	2	97	96	1
Average	0	2	-2	97	0	3	4	104	129	-25









MBR0065 Page 2 of 2 5/10/2024 0:26:50PM